Fact Sheet

March 31, 2024

Nabo Africa Equity Fund (KES) March 2024

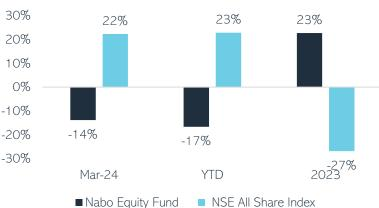
Fund Description

The fund seeks to generate maximum total return by investing in a diversified portfolio

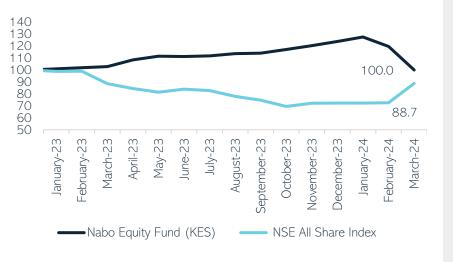
of securities offering current income and long-term capital growth.

- Seeks to invest in equity and fixed income securities in various African countries apart from entities operating primarily in South Africa.
- Minimizes risk through Country and Stock Selection.
- Manages Volatility and Liquidity through allocations to Cash.

Fund Performance (%)



Fund Cumulative Return Versus Benchmark Cumulative Return



The fund aims to maximize returns by compounding gains at a meaningful annual rate while minimizing volatility by diversifying asset classes and geographies.

Risk Profile

Low High

Fund Features

Fund Structure Unit Trust Inception Date August 2014 Fund Size KES 82M KES Reporting Currency

Benchmark NSE ALL share Index. Manager Nabo Capital Ltd. Portfolio Manager Damitha Pathmalal, MBA

Asst. Port. Manager Gideon Sang Trustee **KCB**

Auditor **Grant Thornton** Custodian Stanbic Bank

Investment Terms

Minimum Investment USD 10.000 Top-Ups USD 1,000 minimum Investor Reporting Monthly Statement

Monthly Fact Sheet Initial Fee Up to 1.00% Management Fee Up to 1.5% Redemption Fee Up to 0.25% Performance Fee 15.0%

Performance Fee Hurdle Rate 15.0%

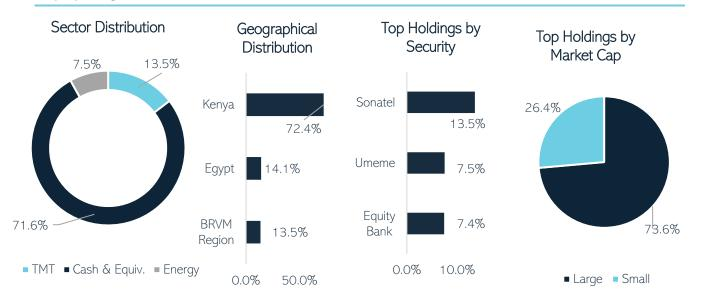
Best Month Over Tracking period 23.29% Worst Month Over Tracking Period -12.50% Correlation with Benchmark 0.46

Contact Us

Fact Sheet

March 31, 2024

Nabo Africa Equity Fund (KES) March 2024



The fund aims to maximize returns by compounding gains at a meaningful annual rate while minimizing volatility by diversifying asset classes and geographies.

Commentary

The fund registered a negative return of 14% relative to Benchmark return of 22%. The global outlook remains bearish with global economic growth set to slow further in 2024, amid the lagged and ongoing effects of tight monetary policy and restrictive financial conditions. However, the fund has continued to diversify its holdings across Africa as we gauge the direction of the current operating environment and to take advantage of attractive low valuations as a good entry price as they arise. We still see pockets of value in steeply discounted equity opportunities to accumulate fundamentally sound African companies.

Disclosures

Tracker Record (Net of Fees)

Ye	ear	Jan	Feb	Mar	Apr	May	Jun	Jul	Aug	Sep	Oct	Nov	Dec	Annualized
20)23	0.80%	0.90%	1.00%	5.40%	2.80%	-0.20%	0.50%	1.70%	0.40%	2.60%	2.70%	2.70%	22.70%
20)24	3.10%	-6.20%	-13.83%										-16.66%

Risks

- 1) Changes in interest rates and differences in taxation policies for different securities can raise or lower return.
- 2) Some securities may cause volatility in return with potential constraints on liquidity.

N/A: The portfolio management team is cognizant of these risks and looks to minimize impact of risk exposures on the portfolio where such may arise.

Disclaimer

Investment return of an investment may fluctuate, and past performance is not necessarily a guide to future performance.

The portfolio allocation and holdings are subject to change and should not be considered recommendations to purchase or sell a particular security.